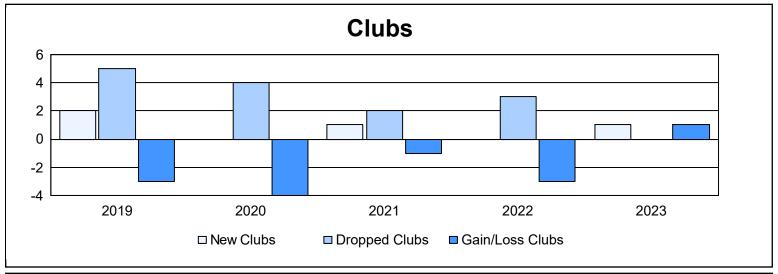
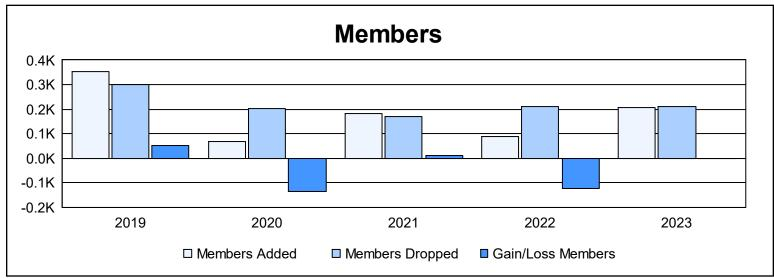
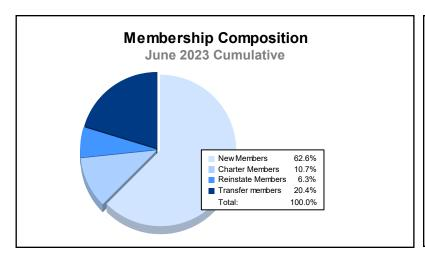
District LC 5

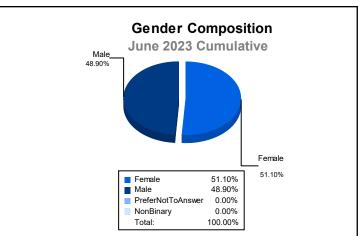
As of June 2023 Cumulative

Year	New Clubs	Dropped Clubs	Gain/ Loss Clubs	New Members	Charter Members	Reinstate Members	Transfer Members	Total Member Added	Total Members Dropped	Gain/ Loss Members
2018-2019	2	5	-3	266	58	12	17	353	300	53
2019-2020	0	4	-4	58	2	3	6	69	204	-135
2020-2021	1	2	-1	147	20	6	11	184	171	13
2021-2022	0	3	-3	64	5	18	3	90	212	-122
2022-2023	1	0	1	129	22	13	42	206	209	-3
Average	1	3	-2	133	21	10	16	180	219	-39









MBR0065 Page 2 of 2 5/10/2024 0:27:10PM